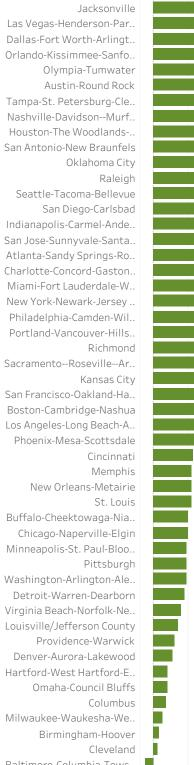
# Portland Metro Economic Indicators - March 2023

#### Employment Growth - US Metros March 2022 - March 2023: 50 Largest MSAs



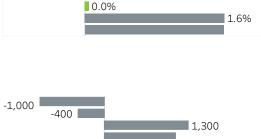
Baltimore-Columbia-Tows..

#### Job Growth by Industry March 2023: year-over-year

Trade, transportation, and utilities Manufacturing Professional and business services Health care and social assistance Total nonfarm employment Construction Leisure and hospitality

#### Net Job Growth by Industry March 2023: year-over-year

Trade, transportation, and utili.. Manufacturing Construction Health care and social assistan.. Professional and business servi.. Leisure and hospitality Total nonfarm employment



100

0.7%

1.800



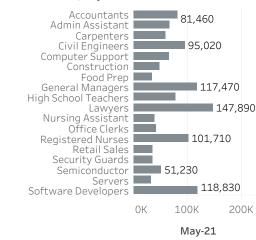
-0.4%

## Labor Force Growth

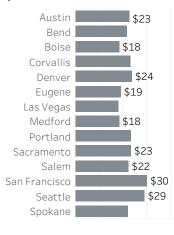
March 2023: year-over-year, seasonally adjusted



#### Average Wage by Occupation Portland MSA, May 2021



### Median Wage by Metro Area May 2021



Have questions? Email me! Liza Morehead Imorehead@worksystems.org