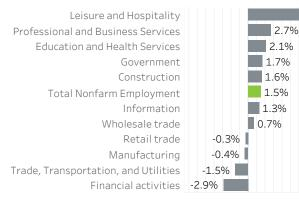
Washington County Economic Indicators April 2023

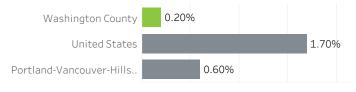
6.8%

Job Growth Rates by Industry April 2023; change from a year earlier



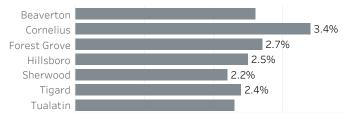
Labor Force Growth

April 2023: change from a year earlier, seasonally adjusted

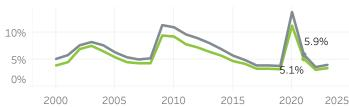


Unemployment Rate by City

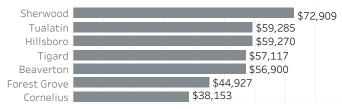
April 2023; not seasonally adjusted



State & County Unemployment Rates Seasonally adjusted



Median Earnings by City 2019

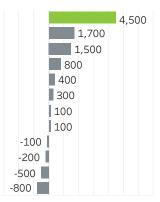


Liza Morehead

 ${\tt Imorehead} @ {\tt worksystems.org} \\$

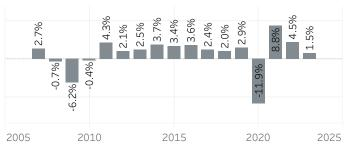
Net Job Growth by Industry April 2023; change from a year earlier

Total Nonfarm Employment
Leisure and Hospitality
Professional and Business Services
Education and Health Services
Government
Construction
Information
Wholesale Trade
Retail Trade
Manufacturing
Financial Activities
Trade, Transportation, and Utilities

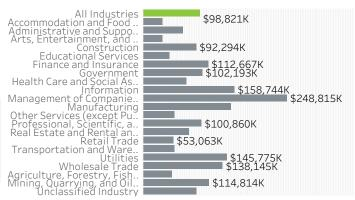


Historical Job Growth

April 2004 to 2023; change from a year earlier



Average Wage by Industry 2023



Real Wage Growth by Industry 2015 to 2020; adjusted for inflation

