### Washington County Economic Indicators August 2022

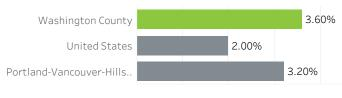
### Job Growth Rates by Industry August 2022; change from a year earlier

Construction Manufacturing Education and Health Services Leisure and Hospitality Total Nonfarm Employment Wholesale trade Information Professional and Business Services Government Trade, Transportation, and Utilities Financial activities Retail trade

11.0%
8.5%
4.1%
4.0%
3.0%
1.4%
1.3%
1.1%
0.5%
-1.3%
-2.2%
-2.8%


### Labor Force Growth

August 2022: change from a year earlier, seasonlly adjusted

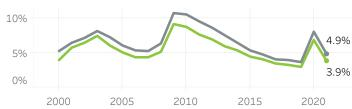


### Unemployment Rate by City

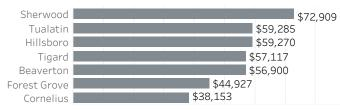
July 2022; not seasonally adjusted



#### State & County Unemployment Rates Seasonally adjusted



## Median Earnings by City 2019

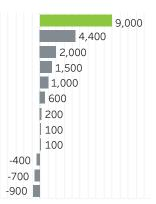


Liza Morehead

 ${\sf Imorehead} @ {\sf worksystems.org} \\$ 

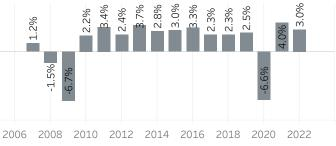
### Net Job Growth by Industry August 2022; change from a year earlier

Total Nonfarm Employment
Manufacturing
Construction
Education and Health Services
Leisure and Hospitality
Professional and Business Services
Wholesale Trade
Government
Information
Financial Activities
Trade, Transportation, and Utilities
Retail Trade

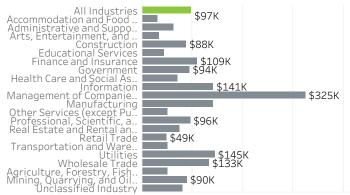


### Historical Job Growth August 2004 to 2022; change from a year earlier

August 2004 to 2022; change from a year earlier



### Average Wage by Industry 2019



# Real Wage Growth by Industry 2015 to 2020; adjusted for inflation

