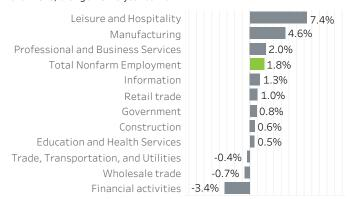
## Washington County Economic Indicators March 2023

# Job Growth Rates by Industry March 2023; change from a year earlier

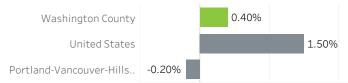


#### Net Job Growth by Industry March 2023; change from a year earlier



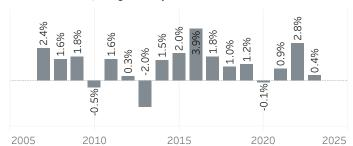
#### Labor Force Growth

March 2023: change from a year earlier, seasonally adjusted



### Historical Job Growth

March 2004 to 2023; change from a year earlier



#### Unemployment Rate by City

March 2022; not seasonally adjusted



# Average Wage by Industry 2023

All Industries
Accommodation and Food ..
Administrative and Suppo..
Arts, Entertainment, and ..
Construction
Educational Services



Manufacturing
Other Services (except Pu.
Professional, Scientific, a.
Real Estate and Rental an.
Retail Trade
Transportation and Ware..
Wholesale Trade
Agriculture, Forestry, Fish.
Mining, Quarrying, and Oil..
Unclassified Industry

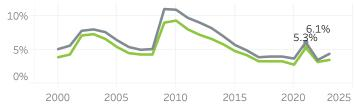


\$98,821K

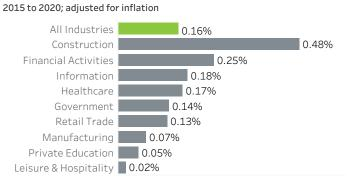
\$92,294K

\$248,815K

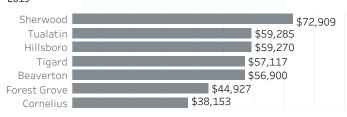
# State & County Unemployment Rates Seasonally adjusted



## Real Wage Growth by Industry



## Median Earnings by City 2019



Liza Morehead Imorehead@worksystems.org