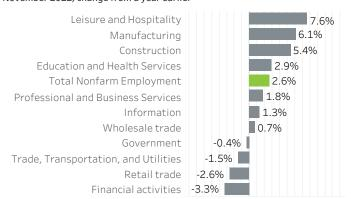
### Washington County Economic Indicators November 2022

#### Job Growth Rates by Industry November 2022; change from a year earlier

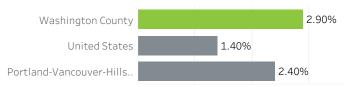


#### Net Job Growth by Industry November 2022; change from a year earlier



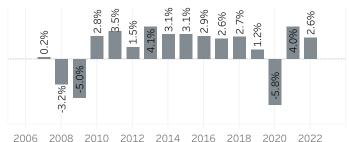
#### Labor Force Growth

November 2022: change from a year earlier, seasonlly adjusted



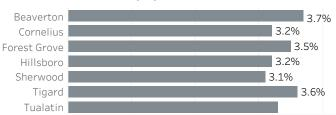
#### Historical Job Growth

November 2004 to 2022; change from a year earlier

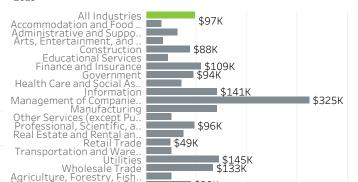


#### Unemployment Rate by City

November 2022; not seasonally adjusted

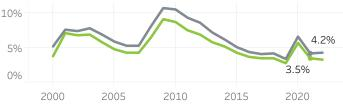


# Average Wage by Industry 2019

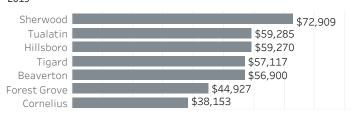


■ \$90K

## State & County Unemployment Rates Seasonally adjusted



### Median Earnings by City 2019



Liza Morehead Imorehead@worksystems.org

# Real Wage Growth by Industry 2015 to 2020; adjusted for inflation

Mining, Quarrying, and Oil... Unclassified Industry

